# MidiLand FP21

# 2-Piece Flat Panel Speaker System

User's Manual

Before operating the system, please read this manual thoroughly and retain it for future reference.

## **Safety Instructions**

#### Read Instructions

All the safety and operating instructions should be read before the system is operated.

#### **Retain Instructions**

The operating instructions should be retained for future reference.

#### Water and Moisture

The system should not be used near water. For example, near a bathtub, washbowl, kitchen sink, laundry tub, in a wet basement, or near a swimming pool, etc.

#### Outdoor Use - Warning

To reduce the risk of fire or electric shock, do not expose this system to rain or moisture.

#### Location

The system should be installed in a stable location.

#### <u>Ventilation</u>

This system should be situated away from heat sources such as radiators, heat registers, stoves, or other appliances

#### **Power Sources**

This system should be connected to a power supply only of the type described in the operating instructions or as marked on the system package.

#### **Grounding or Polarization**

The precautions that should be taken so that the grounding or polarization means of a system is not defeated.

#### Cleaning

The system should be cleaned only with a polishing cloth or a soft dry cloth. Never clean with furniture wax, benzine, insecticides or other volatile liquids since they may corrode the cabinet.

#### Period of Non-use

The power cord of the system should be unplugged from the wall outlet when left unused for a long period of time.

#### Servicing

The user should not attempt to service the system. Servicing should be referred to a qualified service personnel or returned to the dealer.

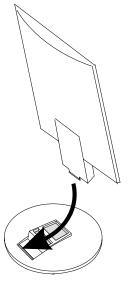
### **Package Contents**

- One pair (2) of MidiLand FP21 flat panel speakers
- User's manual
- One AC adapter

### **Features**

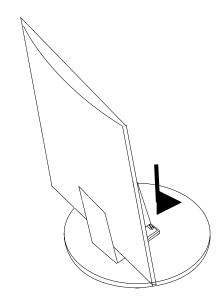
- Power/Vol. Control
- Slim Speaker Design
- Neodymium Magnet
- Colored Cloth Grill
- Magnetically Shielded

# **Speaker Assembly**



Step 1

Tilt the flat panel speaker at an angle to allow the front hook to slide into the base.

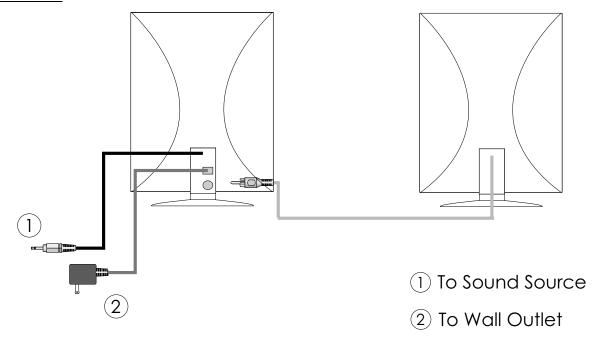


Step 2

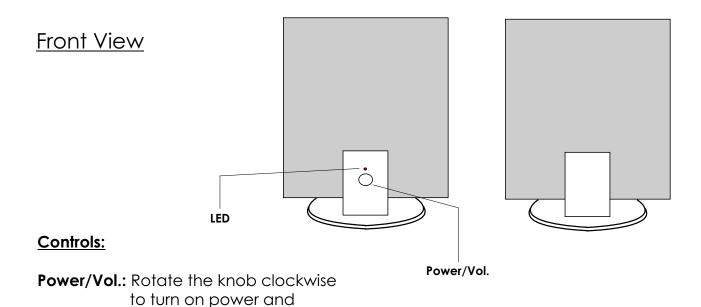
Snap the back hook into the base after securing the front hook.

# Installation

### **Back View**



# **Operations**



**LED Display:** Indicates system on/off.

adjust volume.

# **Troubleshooting**

Problem	Possible Solution
No sound from the speakers	Verify that the AC adapter is plugged into the wall securely and the system is turned on  Turn up the volume output level from your sound source  Verify that your sound source is working properly
Sound is unclear or has lots of static	Check and connect each cable securely  Place the speaker apart from the computer or other electrical housewares that may cause interference
Humming sound from speaker	Make sure the input cable is securely plugged into the sound source

For further information or support, email us at tech@midiland.com or call Customer Service at (888)592-1168.

### Warranty

#### Three years limited warranty

MidiLand Inc., warrants to the end user that all of its computer speakers are free from defects in materials and workmanship in the course of normal and reasonable use for a term of one (3) years from the date of purchase.

This warranty is the exclusive and only warranty in effect relative to MidiLand Inc., computer speaker systems and any other warranties, either expressed or implied, are invalid. Neither MidiLand Inc., or any authorized MidiLand Inc., reseller is responsible for any incidental damages incurred in the use of the speakers. (This limitation of incidental or consequential damage is not applicable where prohibited)

MidiLand Inc's. obligation under this warranty does not apply to any defect, malfunction or failure as a result of misuse, abuse, improper installation, use with faulty or improper equipment or the use of the computer speaker systems with any equipment for which they are not intended. MidiLand Inc., provides the above limited warranty only to the original purchaser and not to a secondary purchaser, transferee or assignee.

Under the terms of the warranty, the original consumer purchaser has certain legal rights and may have other rights which vary worldwide.

#### How to obtain warranty service

Please complete and mail in the product registration card provided in the package, or, register online. In the event that this product should ever require servicing you should return the product, freight prepaid, in the original factory packaging to either (a) the original place of purchase or (b) MidiLand Inc., 3410 Pomona Blvd., Pomona, CA 91768, accompanied by (1) proof of purchase and (2) RMA request form available online at www.midiland.com.

### **Specifications**

Driver Units:	2.5" full range neodymium
	flat panel speaker
Output Power (rms):	10W+10W flat panel speaker
Total rms:	20W
P.M.P.O.:	240W
Frequency Response:	50Hz-20KHz flat panel speaker
S/N Ratio:	65dB
Input Sensitivity:	300mV
Controls:	Power/Vol., LED power indicator
Power Supply:	External AC adapter
Dimensions (WxHxD):	6.10" x 8.07" x 2.50"